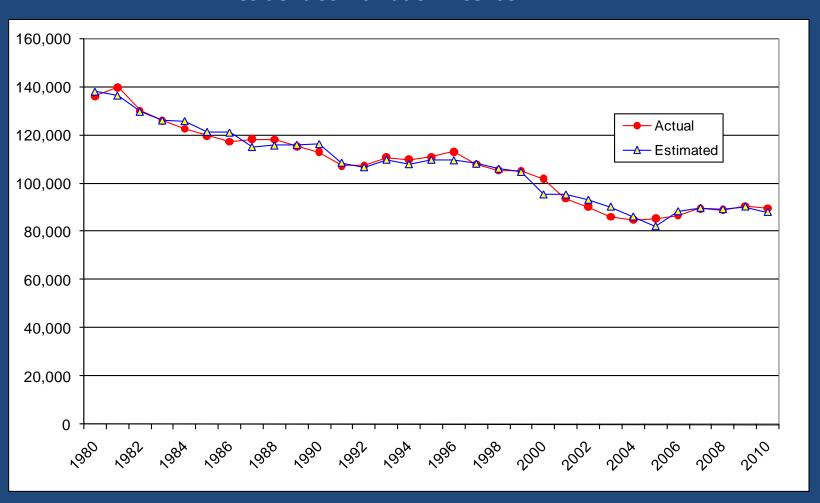


Idaho License Restructure

Team Members

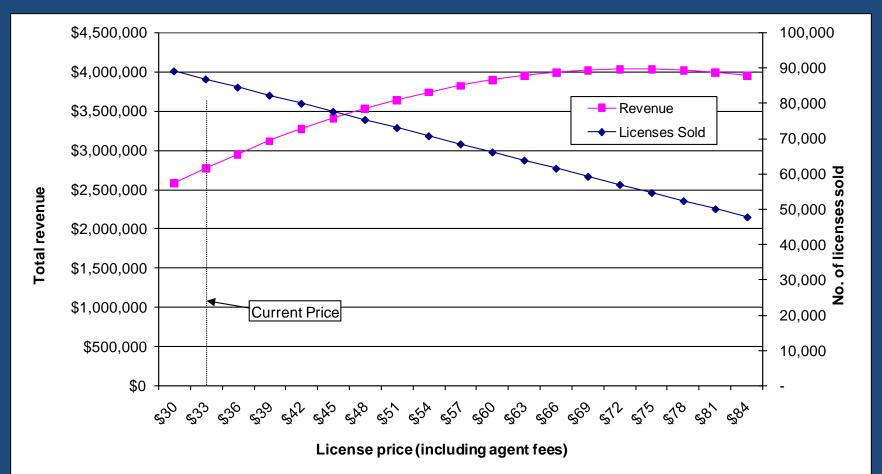
Scott Reinecker – Southwest Region Supervisor Lance Hebdon – Intergovernmental Policy Coordinator Sally Rose – Administrative Assistant - Magic Valley Vicky Runnoe – Conservation Education Supervisor Dave Parrish – Fishery Program Coordinator Jon Rachael – Wildlife Game Manager Virginia Hill – Administrative Assistant - Admin Bureau Michele Beucler – Planning & Human Dimensions

Resident Combination License

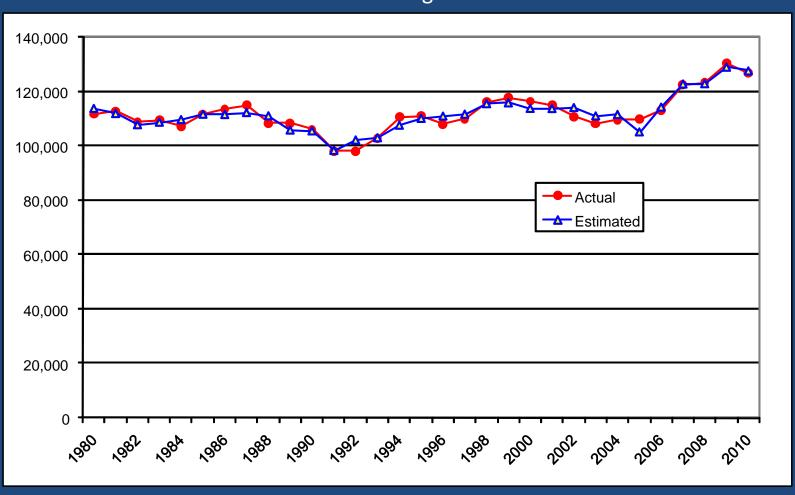




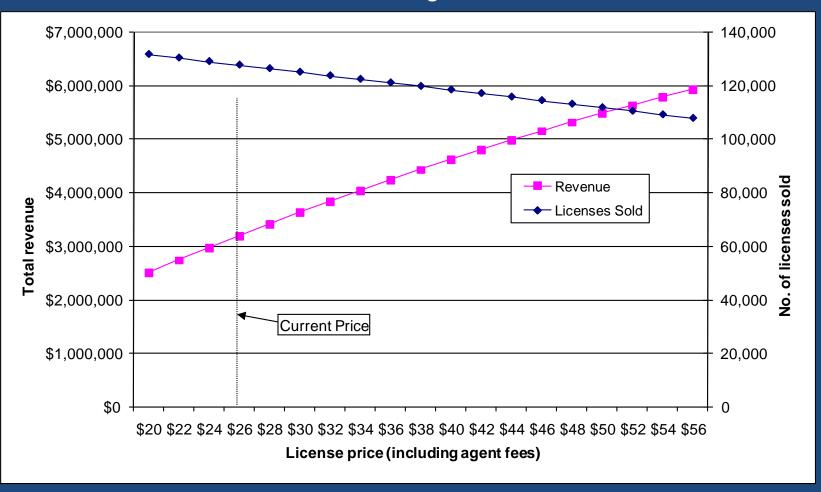
Resident Combination License



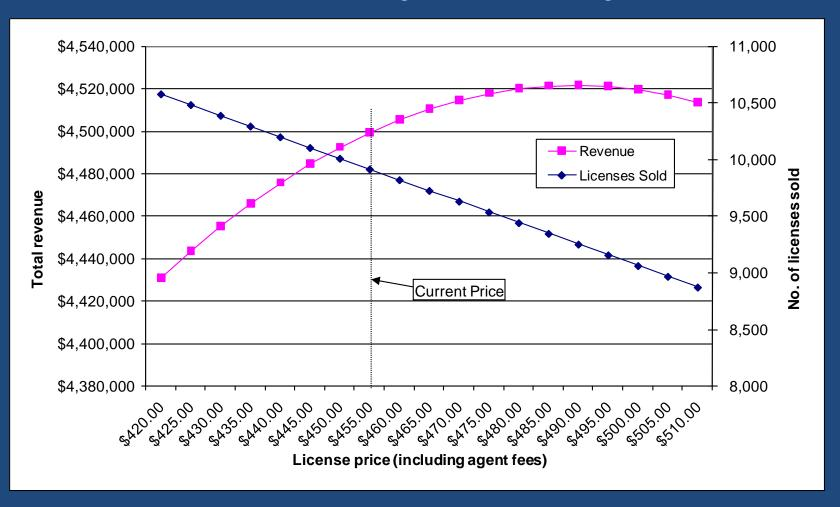
Resident Fishing License



Resident Fishing License



Nonresident Hunting license and Deer tag



Current Western State Price Comparison

Cost to Hunt for a Resident 2011										
(Includes licenses, tags & vendor fees)										
Rank	Deer		Elk	N200.001	Antelope					
1	\$29.00	MT	\$37.00	MT	\$27.00	MT				
2	\$32.50	ID	\$43.50	ID	\$44.00	CO				
3	\$44.00	CO	\$45.20	WA	\$44.00	ID				
4	\$45.20	WA	\$59.00	CO	\$50.50	WY				
5	\$52.00	NM	\$69.50	WY	\$65.00	NM				
6	\$54.00	OR	\$72.00	OR	\$82.00	OR				
7	\$71.00	UT	\$81.00	UT	\$86.00	UT				
8	\$72.62	CA	\$95.00	NM	\$106.00	NV				
9	\$74.50	AZ	\$153.75	AZ	\$117.25	AZ				
10	\$76.00	NV	\$171.00	NV	\$183.69	CA				
11	\$55.50	WY	\$444.59	CA	NA	WA				
Ave.	\$55.12		\$115.59		\$80.54					

Cost to Hunt for a Non-resident 2011										
(Includes licenses, tags & vendor fees)										
Rank	Deer		Elk		Antelope	1/ N/03/2004				
1	\$294.00	NM	\$434.00	WA	\$215.00	MT				
2	\$338.00	UT	\$463.00	UT	\$294.00	NM				
3	\$338.50	WY	\$559.00	CO	\$298.50	WY				
4	\$344.00	CO	\$559.00	NM	\$344.00	CO				
5	\$384.00	AZ	\$571.50	ID	\$363.00	UT				
6	\$395.00	NV	\$603.50	WY	\$455.00	NV				
7	\$407.16	CA	\$641.00	OR	\$466.50	ID				
8	\$434.00	WA	\$746.25	AZ	\$482.00	OR				
9	\$456.50	ID	\$812.00	MT	\$564.08	CA				
10	\$516.00	OR	\$1,359.08	CA	\$636.25	AZ				
11	\$542.00	MT	\$1,360.00	NV	NA	WA				
Ave.	\$404.47		\$737.12		\$411.83					



Next Steps

Conjoint Analysis

 A technique used in market research to determine how people value different features that make up a product.

Sportsman preferences

- Examples of license structure ideas for the survey
 - Family Packages
 - Pick and choose Sportsman's Package
 - Differential pricing for tags
 - Multi year licenses
 - Nonresident Packages
 - Deer, Elk, and one of the following (Bear, Lion, Wolf)
 - Sportsman's Package

Next Steps

"Ideation" Session.

Survey to go out this fall.

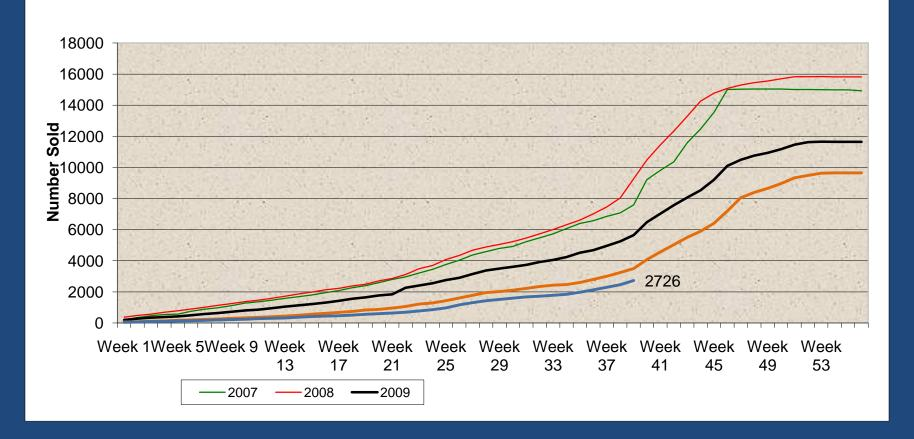
Goal is to have results back in mid winter.

 Provide potential legislative recommendations in July of 2012 for the 2013 legislative session.

Questions?

What ideas would you like to see in a license structure change?

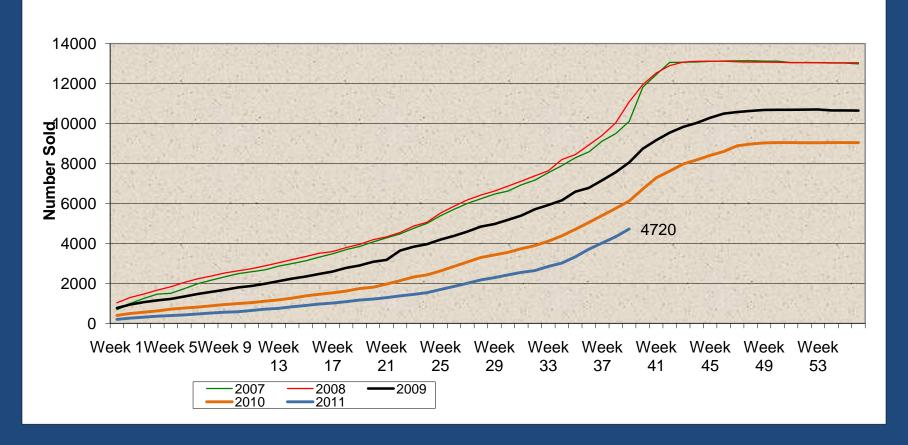
2011 Nonresident Deer Tag Sales



Approximate 2011 Nonresident Deer Tag Revenue



2011 Nonresident Elk Tag Sales



Approximate 2011 Nonresident Elk Tag Revenue

